



SIZE GUIDE

SUGGESTED

SIZE


BNS

SIZE

XS-M

XS-M

XS-M



В

48

38

32

37

- 38 5/8

31 1/2

- 33 1/8

37 3/8

- 31 1/2

221/2

- 22 7/8

5'7"

- 5'8"

48

38

32

 ∇

94 - 98

80 - 84

95 - 99

56 - 57

79 - 80

57 - 58

172 - 175

42

М

6

28

33 ⁷/₈ - 35 ³/₈

35 3/8 - 37

27 1/2 - 29 1/8

37 - 38 5/8

22 - 22 1/2

30 3/4 - 31 1/8

22 - 22 1/2

5'7"- 5'8"

42

М

В

28

86-90

90-94

70-74

94 - 98

56-57

76-77

56-57

169 - 172

50

40

34

38 5/8

- 40 1/8

33 1/8

- 34 5/8

39

- 321/4

23 1/4

- 23 5/8

5'9"

- 5'10"

50

40

34

 ∇

98 - 102

84 - 88

99 - 103

58 - 59

81 - 82

59 - 60

176 - 179

М

М

40 1/2

- 421/8

23 5/8

- 24

32 5/8

- 33 1/8

24

- 24 3/8

5'11"

- 6'''

52

42

36

 ∇

102 - 106

88 - 92

103 - 107

60 - 61

83 - 84

61 - 62

180 - 183

44

8

30

35 ³/₈ - 37

37 - 38 5/8

29 1/8 - 30 3/4

38 5/8 - 40 1/8

22 7/8 - 23 1/4

31 1/2 - 31 7/8

22 7/8 - 23 1/4

5'8"- 5'9"

44

8

30

90-94

94-98

74 - 78

98-102

58 - 59

78 - 79

58-59

173 - 17B

421/8

- 43 3/4

24 3/8

- 24 3/4

331/2

- 33 7/8

243/4

- 25 1/4

6"

- 6'2"

54

44

38

 ∇

106 - 110

92 - 96

107 - 111

62 - 63

85 - 86

63 - 64

184 - 187

46

10

32

37 - 38 ⁵/₈

38 5/8 - 40 1/8

30 3/4 - 321/4

40 1/8 - 41 3/4

23 5/8 - 24

321/4 - 325/8

23 5/8 - 24

5'10"- 5'11"

46

10

32

94 - 98

98-102

78 - 82

102-10B

BD - B1

8D-81

BD - B1

177-18D

ΧL

43 3/4

- 45 1/4

25 1/4

- 25 5/8

341/4

- 34 5/8

25 5/8

- 26

6'2"

- 6'3"

56

46

40

 ∇

110 - 114

96 - 100

111 - 115

64 - 65

87 - 88

65 - 66

188 - 191

48

12

34

38 ⁵/₈ - 40 ¹/₈

40 1/8 - 41 3/4

321/4 - 337/8

41 3/4 - 43 1/4

24 3/8 - 24 3/4

33 1/8- 33 1/2

24 3/8 - 24 3/4

5'11"- 6""

48

12

34

98-102

102-106

82-86

1DB-11D

62 - 63

82 - 83

62 - 63

181 - 184

HOW TO MEASURE WOMEN

A. Chest

Measure around the chest under the armpits,

keeping the tape horizontal.

B. Bust Measure around the fullest part of the bust,

keeping the tape horizontal.

C. Waist

Measure around the natural waist line, inline with

the navel, keeping the tape horizontal.

D. Hip

Measure around the fullest part of your hips, about

20cm below waist line, keeping the tape horizontal.

E. Thigh

Measure around the thigh just below the crotch,

keeping the tape horizontal.

F. Inseam Stand against a wall, ask someone else

to measure from the crotch to the bottom of your

leg.

G. Arm Length

Measure from shoulder (Humerus) to wrist.

H. Height Stand against a wall, ask someone else to

measure from the floor to the top of your head,

keeping the tape vertical.

ΧL

ΧL

46

36

30

35 3/8

- 37

29 7/8

- 31 1/2

35 7/8

- 30 3/4

21 5/8

- 22

5'6"

- 5'7"

46

36

30

 ∇

90 - 94

76 - 80

91 - 95

54 - 55

77 - 78

55 - 56

168 - 171

40

S

4

26

321/4-337/8

33 7/8 - 35

3/8

26 - 27 1/2

35 3/8 - 37

21 1/4 - 21 5/8

29 7/8 - 30 3/8

21 1/4 - 21 5/8

5'5"- 5'6"

40

\$

4

26

82-86

86-90

BB-7D

90-94

54-55

75 - 76

54-55

165-168

S

S

CONVERSITION

GUIDE

U.S.

SIZE

28

32

BODY

MEASUREMENT

В

CHEST

THICKNESS

SLIM, NORMAL, BARREL

SLIM, NORMAL, BARREL

SLIM, NORMAL, BARREL

Α

CHEST CIRCUM-

FERENCE (CM)

74-78

78-82

82-86

HOW TO MEASURE

armpits, keeping the tape horizontal.

Thickness of the chest in profile.

Measure around the fullest part, under the

A Chest Circumference:

B Chest Thickness:

3	PRODUCT SIZE	CONVER		BODY MEASUREMENT
	BNS SIZE	U.S. SIZE	EURO SIZE	CHEST CIRCUM- FERENCE (CM)
	XS-M	32-42	32-42	74-106
	L-XL	42-56	42-56	106-134
	INTL SIZE	U.S. SIZE	EURO SIZE	CHEST CIRCUM- FERENCE (INCHES)
	XS-M	32-42	32-42	291/4-413/4
	L-XL	42-56	42-56	41 %-52 %
SUGGES	TED SIZ	E TA	BLE	(INCHES)

//	×	7		<u> </u>
SUGGES	STED SIZE	TABLE (CM)		
CONVERSITIO GUIDE		ODY UREMENT	SUGGESTED SIZE	
EURO SIZE	CHEST CIRCUM- FERENCE (CM)	CHEST THICKNESS	BNS SIZE	
38	74-78	SLIM, NORMAL, BARREL	XS-M	
40	78-82	SLIM, NORMAL, BARREL	XS-M	
42	82-86	SLIM, NORMAL, BARREL	XS-M	
44	86-90	BARREL	XS-M	
46	90-94	SLIM, NORMAL, BARREL	XS-M	
48	94-98	SLIM, NORMAL, BARREL	XS-M	
50	98-102	SLIM, NORMAL	XS-M	
50	98-102	BARREL	L-XL	
52	102-106	SLIM, NORMAL	XS-M	
52	102-106	BARREL	L-XL	
54	106-110	SLIM	XS-M	
54	106-110	NORMAL, BARREL	L-XL	
56	110-114	SLIM, NORMAL, BARREL	L-XL	
58	114-118	SLIM, NORMAL, BARREL	L-XL	
60	118-122	SLIM, NORMAL, BARREL	L-XL	
62	122-126	SLIM, NORMAL, BARREL	L-XL	
64	126-130	SLIM, NORMAL	L-XL	
66	130-134	SLIM, NORMAL	L-XL	
68	134-138	SLIM	L-XL	
AP	PAF	BEL S		NG
MEN'S				

Euro Size

International Size

U.S. Size

U.S. Pant Size

A. Chest (Inches)

B. Waist (Inches)

C. Hip (Inches)

	34	70-74	1	BARREL		XS-M
	36	74-78	S SLII	M, NORMAL, E	BARREL	XS-M
	38	78-82	SLII	M, NORMAL, E	BARREL	XS-M
	40	82-86	6	SLIM, NORM	AL	XS-M
	40	82-86	3	BARREL		L-XL
	42	70-74	1	SLIM, NORM	AL	XS-M
	42	70-74		BARREL		L-XL
	44	74-78	3	SLIM		XS-M
	44	74-78	3 1	NORMAL, BAR	REL	L-XL
	46	78-82	SLII	M, NORMAL, E	BARREL	L-XL
	48	82-86	S SLII	M, NORMAL, E	BARREL	L-XL
	50	78-82	SLII	M, NORMAL, E	BARREL	L-XL
	52	82-86	S SLII	M, NORMAL, E	BARREL	L-XL
	54	70-74	1	SLIM, NORM	AL	L-XL
	56	74-78	3	SLIM, NORM	AL	L-XL
	58	70-74	1	SLIM		L-XL
52	54	56	58	60	62	64
L	X	L	XXL	3XL		4XL
42	44	46	48	50	52	54
36	38	40	42	44	46	48
40 1/8 - 41 3/4	41 3/4 - 43 1/4	43 1/4 - 44 7/8	44 7/8 - 46 1/2	46 1/2 - 48	48 - 49 5/8	49 5/8 - 51 1/8
34 5/8 - 36 1/4	36 1/4 - 37 3/4	37 3/4 - 39 1/4	39 1/4 - 41	41 - 421/2	421/2 - 441/8	44 1/8 - 45 5/8

46 7/8

- 48 3/8

26 3/4

- 27 1/8

35

- 35 3/8

26 3/8

- 26 3/4

6'3"

- 6'5"

60

50

44

 ∇

118 - 122

104 - 108

119 - 123

68 - 69

89 - 90

67 - 68

192 - 195

3XL

48 3/8

- 50

27 1/2

- 28

35 7/8

- 36 1/4

27 1/8

- 27 1/2

6'5"

- 6'6"

62

52

46

 ∇

122 - 126

108 - 112

123 - 127

70 - 71

91 - 92

69 - 70

196 - 199

52

16

38

41 3/4 - 43 1/4

43 1/4 - 44 7/8

35 3/8 - 37

44 7/8 - 46 1/2

26 - 26 3/8

33 7/8 - 34 1/4

25 1/4 - 25 5/8

6'1"- 6'2"

52

16

38

1DB-11D

11D-114

90-94

114-118

66 - 67

86-87

64 - 66

185 - 188

50

- 51 5/8

28 3/8

- 28 1/2

35 7/8

- 36 1/4

27 1/8

- 27 1/2

6'5"

- 6'6"

64

54

48

 ∇

126 - 130

112 - 116

127 - 131

72 - 73

91 - 92

69 - 70

196 - 199

54

18

40

43 1/4 - 44 7/8

44 7/8 - 46 1/2

37 - 38 5/8

46 1/2 - 48

26 3/4 - 27 1/8

33 7/8 - 34 1/4

25 1/4 - 25 5/8

6'1"- 6'2"

54

18

40

110-114

114-118

94-98

118-122

68 - 69

86-87

64 - 65

185 - 188

3XL

3XL

4XL

45 1/4

- 46 7/8

26

- 26 3/8

35

- 35 3/8

26 3/8

- 26 3/4

6'3"

- 6'5"

58

XXL

48

42

 ∇

114 - 118

100 - 104

115 - 119

66 - 67

89 - 90

67 - 68

192 - 195

50

14

36

40 1/8 - 41 3/4

41 3/4 - 43 1/4

33 7/8 - 35

3/8

43 1/4 - 44 7/8

25 1/4 - 25 5/8

33 1/8 - 33 1/2

24 3/8 - 24 3/4

5'11"- 6""

50

14

36

102-106

1DB-11D

86-90

11D-114

64 - 65

84 - 85

62-63

182 - 184

XXL

XXL

- 32 5/8 - 341/4 - 35 7/8 - 37 3/8 - 39 - 40 1/2 D. Thigh (Inches) 19 3/8 19 5/8 201/2 21 1/4 22 227/8 - 21 5/8 - 19 5/8 - 20 1/8 - 20 7/8 - 221/2 - 23 1/4 E. Inseam (Inches) 28 28 3/4 29 1/2 30 3/8 31 1/8 31 7/8

Euro Size

	- 28 3/4	- 29 1/8
F. Outer Arm (Inches)	19 1/4 - 20 1/8	20 1/8 - 20 3/4
G. Height (Inches)	4'11" - 5'1"	5'2' - 5'4"

MEN'S APPAREL SIZE CHART (CM)

40

MEN'S APPAREL SIZE CHART (INCHES)

40

30

24

30 3/4

-321/4

25 1/4

- 26 3/4

31 1/8

XXS

42

32

26

321/4

- 33 7/8

26 3/4

- 28 3/8

32 5/8

42

44

34

28

33 7/8

- 35 3/8

28 3/8

- 29 7/8

341/4

- 29 7/8

20 7/8

- 21 1/4

5'4"

- 5'5"

44

34

28

 ∇

86 - 90

72 - 76

87 -91

52 - 53

75 - 76

53 - 54

164 - 167

38

ΧS

2

24

30 3/4 - 32 1/4

321/4 - 337/8

24 3/8 - 26

33 7/8 - 35

3/8

20 1/2 - 20 7/8

29 1/8 - 29 1/2

20 1/2 - 20 7/8

5'4"- 5'5"

38

2

24

78 - 82

82-86

62-66

86-90

52 - 53

74 - 75

52-53

161-164

HOW TO MEASURE FOR CLOTHING SIZES

XS

19 5/8 - 20 1/8

5'2"- 5'3"

36

XXS

D

22

74-78

78 - 82

58 - 62

82-86

5D-51

72 - 73

50-51

157-16D

WOMEN'S APPAREL SIZE CHART (CM)

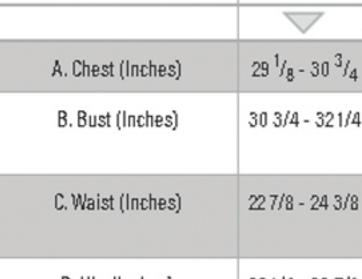
 χ_S

ΧS

International Size	XXX	
U.S. Size	30	32
U.S. Pant Size	24	26
A. Chest (cm)	78 - 82	82 - 86
B. Waist (cm)	64 - 68	68 - 72

A. Chest (cm)	78 - 82	82
B. Waist (cm)	64 - 68	68
C. Hip (cm)	79 - 83	83
D. Thigh (cm)	48 - 49	50
E. Inseam (cm)	71 - 72	73
F. Outer Arm (cm)	49 - 50	51

- 87 - 51 - 74 - 52 G. Height (cm) 150 - 156



D. Hip (Inches)

E. Thighs (Inches) 19 5/8 - 20 1/8 28 3/8 - 28 3/4

321/4 - 337/8

F. Inner Legs (Inches) G. Outer Legs (Inches)

H. Height (Inches)

A Chest (cm)

B. Bust (cm)

C. Waist (cm)

D. Hip (cm)

E Thighs (cm)

F. Inner Legs (cm)

G. Outer Arm (cm)

H. Height (cm)

HOW TO MEASURE **MEN**

A. Chest

Measure around the fullest part, under the armpits,

keeping the tape horizontal.

B. Waist Measure around the natural waist line,

inline with the navel, keeping the tape horizontal.

C. Hip

Measure around the fullest part of your hips, about

20cm below waist line, keeping the tape horizontal.

D. Thigh Measure around the thigh just below the

crotch, keeping the tape horizontal.

E. Inseam

Stand against a wall, ask someone else to

measure from the crotch to the bottom of your leg.

F. Arm Length Measure from shoulder (Humerus)

to wrist.

G. Height

Stand against a wall, ask someone else to

measure from the floor to the top of your head,

keeping the tape vertical.

HOW TO MEASURE YOUTH

A. Chest

Measure around the fullest part, under the armpits,

keeping the tape horizontal.

B. Waist Measure around the natural waist line,

inline with the navel, keeping the tape horizontal.

C. Hip

Measure around the fullest part of your hips, about

20cm below waist line, keeping the tape horizontal.

D. Thigh Measure around the thigh just below the crotch, keeping the tape horizontal.

E. Inseam

Stand against a wall, ask someone else to measure from the crotch to the bottom of your leg.

F. Arm Length Measure from shoulder (Humerus) to wrist.

G. Height Stand against a wall, ask someone else to

measure from the floor to the top of your head,

keeping the tape vertical.

Euro Size International Size U.S. Size

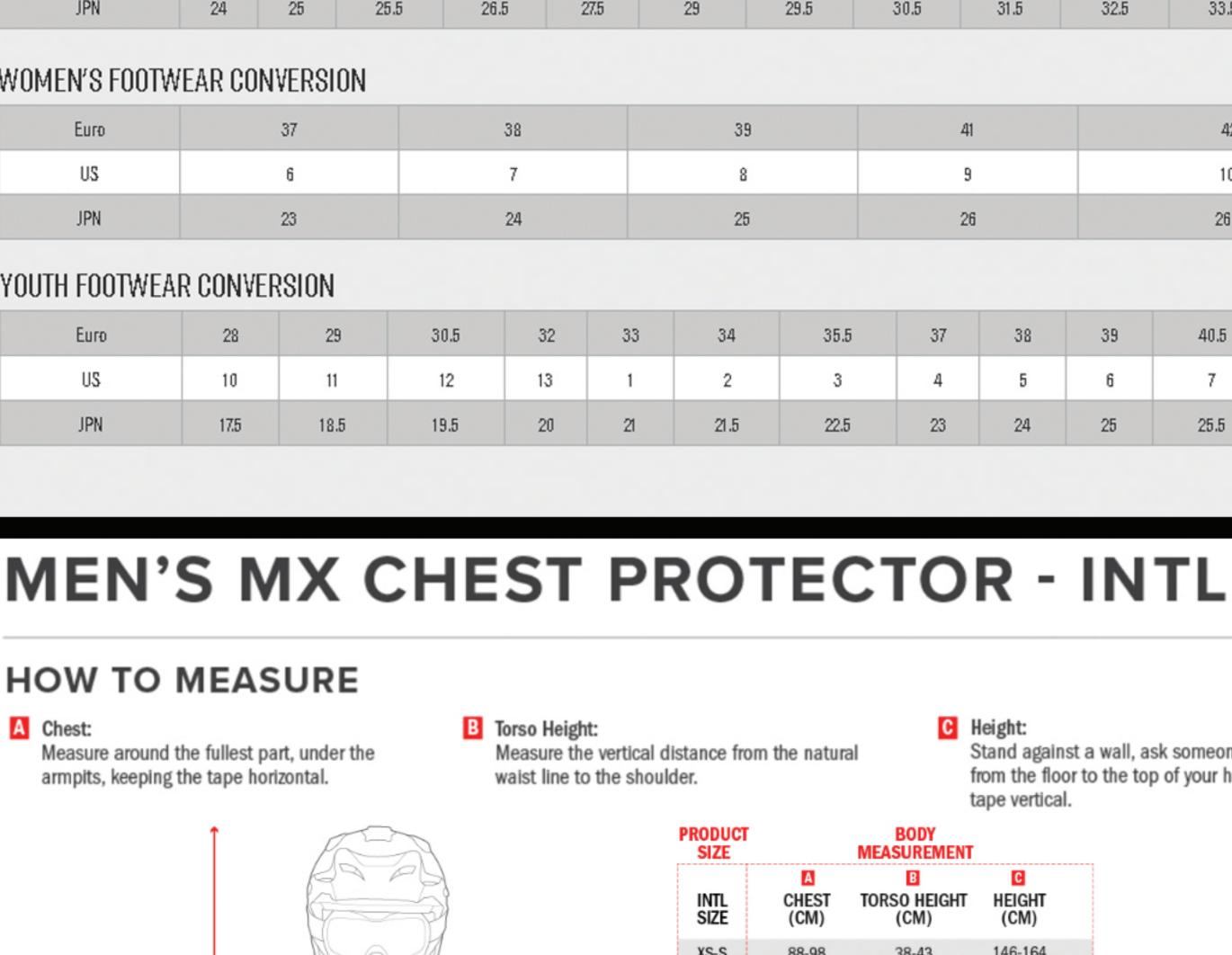
U.S. Pant Size

MEN'S FOOTWEAR CONVERSION Ешго 38 39 US 5 6 JPN 24 WOMEN'S FOOTWEAR CONVERSION

Ешто 37 US JPN. 23 YOUTH FOOTWEAR CONVERSION Ешго 28 US 10 JPN 17.5

A Chest:





33

21

9

44.5

10

29

39

25

34

2

21.5

PRODUCT

SIZE

INTL SIZE

XS-S

M-L

XL-2XL

INTL

SIZE

XS-S

M-L

XL-2XL

34.6-38.5

38.5-42.5

42.5-46.5

45.5

11

29.5

HOW TO MEASURE FOR BOOTS AND SHOES 42 43

8

40.5

7

MEASURE IN A STRAIGHT LINE FROM YOUR HEEL TO THE BIGGEST TOE.



48

13

31.5

41

9

26

37

4

23

38

5

24

C Height:

tape vertical.

57.5-64.5

64.5-71.7

71.7-76.5

47

12

30.5

49.5

14

32.5

39

6

25

51

15

33.5

42

10

26.5

40.5

7

25.5

Stand against a wall, ask someone else to measure

from the floor to the top of your head, keeping the

52

16

34.5

42

8

26.5



35.5

3

22.5

MEASUREMENT Α C TORSO HEIGHT CHEST HEIGHT (CM) (CM) (CM) 38-43 146-164 88-98 98-108 43-48 164-182 108-118 48-51 182-194 CHEST HEIGHT TORSO HEIGHT (INCHES) (INCHES) (INCHES)

15-17

17-18.9

18.9-20

BODY



PRODUCT

SIZE

INTL SIZE

XS

XL

XXL

INTL

SIZE

XS

S

XL

XXL

PRODUCT

SIZE

INTL SIZE

S/M/L

XL/2XL

S/M/L

XL/2XL

INTL SIZE

HEAD MEASUREMENT

HEAD CIRCUMFERENCE

(CM)

53 - 54

55 - 56

57 - 58

59 - 60

61 - 62

63 - 64

HEAD CIRCUMFERENCE

(INCHES)

20.8 - 21.2

21.6 - 22

22.4 - 22.8

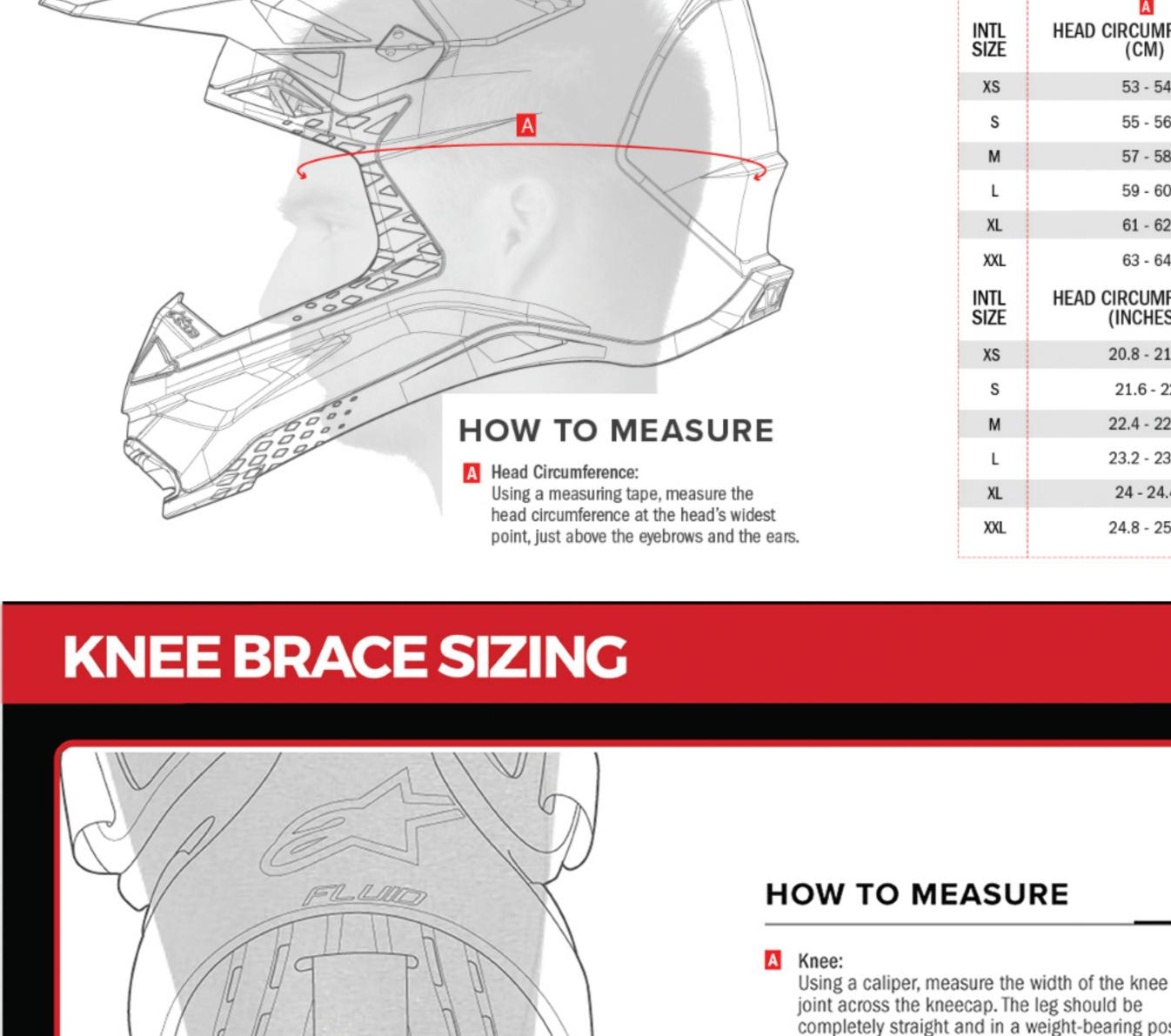
23.2 - 23.6

24 - 24.4

24.8 - 25.2

В

Α

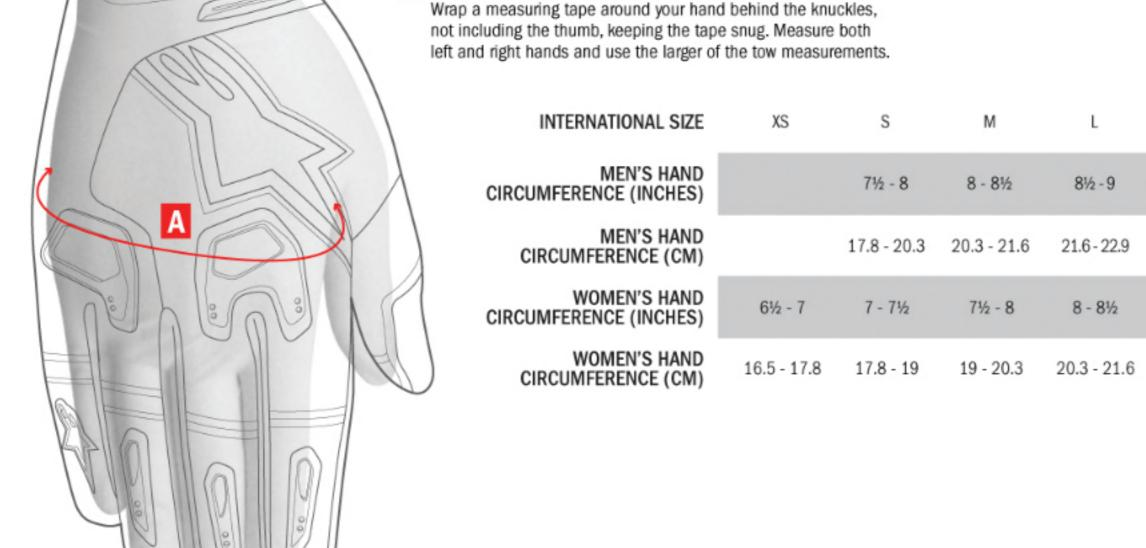


ecap. The leg should be and in a weight-bearing pos	sition.
BODY MEASUREMENT	
A	
KNEE (CM)	
9.8 - 11.2	
11.2 - 12.6	
KNEE (INCHES)	
3.86 - 4.41	
4.41 - 4.96	

HOW TO MEASURE

A Hand Circumference:

MEN'S & WOMEN'S MX GLOVE - INTL



XL XXL 9 - 91/2 91/2 - 10 10 - 11 22.9 - 24.1 24.1 - 25.4 25.4 - 27.9 81/2-9 21.6 - 22.9

3XL